# TRANSPORTATION IMPROVEMENT PROGRAM FY 2022-2026

Municipal Reports
Pembroke Park

Approved 7/8/2021




# **Transportation Improvement Program Overview**

The Broward Metropolitan Planning Organization (MPO)'s Transportation Improvement Program (TIP) is a five-year program that prioritizes and documents the funding of transportation improvement projects the region expects to build over the next five years. The projects include reconstruction, maintenance, and operation of major highways, arterials, and intersections; maintenance and expansion of the public transit, aviation, and port systems; construction for bicycle paths, and improvements for pedestrians within the Broward region.

The Broward MPO updates the TIP annually and the MPO Board approves the TIP in July every year. The most recently approved TIP by the Board is the FY 2022-2026 TIP. The full TIP document is available at the link <a href="https://browardmpo.org/core-products/transportation-improvement-program-tip">https://browardmpo.org/core-products/transportation-improvement-program-tip</a>.

To help municipal partners review and monitor projects in the TIP falling in their jurisdiction, the Broward MPO has extracted a list of projects for each municipality from the FY 2022-2026 TIP. The list presented includes projects that fall in this municipal boundary but exclude county-wide and state-wide projects. The chart to the right illustrates how project information is organized.



The TIP may be revised due to changes in project status, project cost, and/or available revenues. These changes can be either a TIP amendment or an administrative modification. To download most recent Municipal TIP Report, please visit <a href="http://browarddev.dtstiptool.com/index.pl">http://browarddev.dtstiptool.com/index.pl</a>



# **Steps to download the most recent Municipal TIP Report:**

- Step 1: Visit <a href="http://browarddev.dtstiptool.com/index.pl">http://browarddev.dtstiptool.com/index.pl</a>
- Step 2: Click the tab titled "Database Search"
- Step 3: Next to the "Municipality" search feature, click on the dropdown icon to scroll and select the municipality of your choice.
- Step 4: Once the desired municipality is selected, the table below will filter projects to display only those that are within the municipal boundary. **Click** the "Get Report" button above the table.
- Step 5: A window will appear on your screen where you are presented options on how you would like the information displayed. **Read** through the options and **select** the one of your choice.
- Step 6: Unselect "Cover Page"
- Step 7: **Click** the "Generate Report" button on the bottom right of the window.
- Step 8: A new button will appear on the window, titled "Download Report". **Click** this and you will be directed to a new tab with a downloadable PDF of your customized report.
- Step 9: Enjoy!

For questions please contact Christopher Restrepo at <a href="restrepoc@browardmpo.org">restrepoc@browardmpo.org</a> or (954) 876-0061.



# Section 1 - HIGHWAYS

# 4469971 INTERSECTION LIGHTING RETROFIT IMPROVEMENT

**Non-SIS** 



Work Summary: LIGHTING From:

To:

Lead Agency: FDOT Length: 9.958

MTP Pg.: 5-36

Phase	Fund Source	2022	2023	2024	2025	2026	Total
RRU	ACSS	0	88,074	0	0	0	88,074
CST	ACSS	0	0	649,968	0	0	649,968
Total	_	0	88,074	649,968	0	0	738,042

Prior Year Cost: 317,000

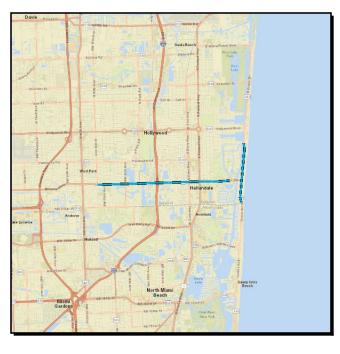
**Future Year Cost:** 

**Total Project Cost:** 1,055,042

**Project Description:** VARIOUS LOCATIONS WITHIN SOUTHEAST BROWARD COUNTY

# 4469961 INTERSECTION LIGHTING RETROFIT IMPROVEMENT

**Non-SIS** 



Work Summary: LIGHTING From:

To:

Lead Agency: FDOT Length: 6.837

MTP Pg.: 5-36

Phase	Fund Source	2022	2023	2024	2025	2026	Total
RRU	ACSS	0	50,000	211,945	0	0	261,945
CST	ACSS	0	0	1,311,899	0	0	1,311,899
Total	-	0	50,000	1,523,844	0	0	1,573,844

Prior Year Cost: 744,000

**Future Year Cost:** 

**Total Project Cost:** 2,317,844

**Project Description:** VARIOUS LOCATIONS WITHIN SOUTHEAST BROWARD COUNTY

### 4475481 SR-858/HALLANDALE BEACH BLVD FR E OF SR-7/441 TO SW 44TH AVENUE

**Non-SIS** 



**Work Summary:** LIGHTING From:

To:

Lead Agency: **FDOT Length:** 1.212

MTP Pg.: 5-36

Phase	Fund Source	2022	2023	2024	2025	2026	Total
PE	DDR	171,236	0	0	0	0	171,236
PE	ACSS	183,709	0	0	0	0	183,709
PE	SA	5,737	31,077	0	0	0	36,814
ENV	ACSS	0	30,000	0	0	0	30,000
RRU	ACSS	0	0	0	0	19,612	19,612
CST	ACSS	0	0	0	0	1,340,570	1,340,570
Total	_	360,682	61,077	0	0	1,360,182	1,781,941

**Prior Year Cost:** 

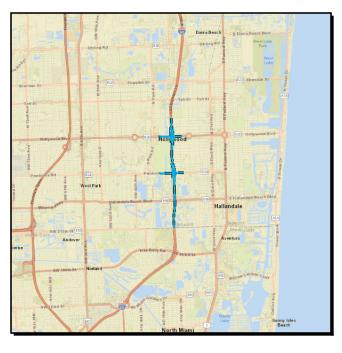
**Future Year Cost:** 

**Total Project Cost:** 1,781,941

B/C RATIO = 15.5 NPV 12,786,309 SHSP EMPHASIS AREA (S) INTERSECTION & VULNERABLE ROAD USER CRASHES IMPROVE ROADWAY LIGHTING ALONG SR 858/HALLANDALE BEACH BOULEVARD FROM EAST OF SR 7 TO SW 44 AVENUE. **Project Description:** 

### 4369031 SR-9/I-95 FR MD/BROW LINE TO N OF SR-820/HOLLYWOOD BLVD

**Non-SIS** 



**Work Summary:** PD&E/EMO STUDY From:

To:

Lead Agency: **Length:** 6.651 **FDOT** 

MTP Pg.: 5-5

Phase	Fund Source	2022	2023	2024	2025	2026	Total
PE	DDR	4,212,108	0	0	0	0	4,212,108
PE	ACNP	8,555,799	0	0	0	0	8,555,799
Total	-	12,767,907	0	0	0	0	12,767,907

**Prior Year Cost:** 6,754,868

**Future Year Cost:** 

**Total Project Cost:** 19,522,775

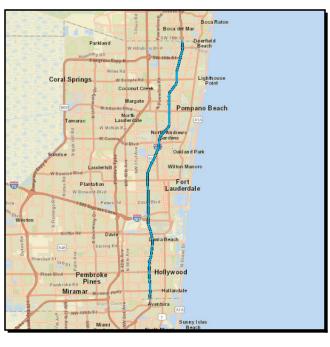
**Project Description:** 

EVALUATE POTENTIAL INTERCHANGE RAMP MODIFICATION AT HALLANDALE BEACH BLVD, PEMBROKE ROAD, AND HOLLYWOOD BLVD. IMPROVEMENTS AT THE ADJACENT INTERSECTIONS UPSTREAM AND DOWNSTREAM OF THE RAMP TERMINALS. COLLECTOR DISTRIBUTOR (CD) ROAD SYSTEM IN THE NB & SB DIRECTIONS BETWEEN HALLANDALE BEACH

AND HOLLYWOOD BLVD. R/W NEEDED

### 4331088 SR-9/I-95 FR MIAMI-DADE/BROWARD COUNTY LINE TO PALM BEACH COUNTY LINE

**Non-SIS** 



**Work Summary:** PRELIM ENG FOR From: FUTURE CAPACITY

To:

Lead Agency: FDOT Length: 25.307

MTP Pg.: 5-5

Phase	Fund Source	2022	2023	2024	2025	2026	Total
CST	ACNP	250,000	0	0	0	0	250,000
CST	DDR	0	500,000	250,000	0	0	750,000
Total	_	250,000	500,000	250,000	0	0	1,000,000

**Prior Year Cost:** 15,951,121

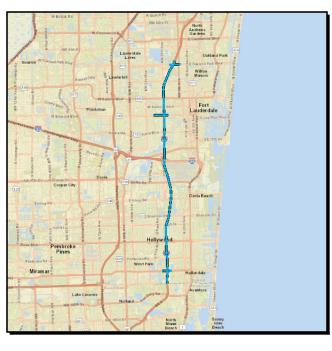
**Future Year Cost:** 

**Total Project Cost:** 16,951,121

Project Description: CORRIDOR DESIGN CONSULTANT CONTRACT #2 FOR I-95 PHASE 3 CORRIDOR-433108 1

### 4441171 **TSM&O GENERATOR INTEGRATION - 3 LOCATIONS**

**Non-SIS** 



**Work Summary:** MISCELLANEOUS CONSTRUCTION From:

To:

Lead Agency: **FDOT Length:** 2.303

**MTP Pg.:** 5-3

Phase	Fund Source	2022	2023	2024	2025	2026	Total
CST	DIH	60,952	0	0	0	0	60,952
CST	DDR	1,410,427	0	0	0	0	1,410,427
Total	-	1,471,379	0	0	0	0	1,471,379

**Prior Year Cost:** 445,867

**Future Year Cost:** 

**Total Project Cost:** 1,917,246

**Project Description:** SR-9/I-95 AND SR-816/OAKLAND PARK BLVD; SR-9/I-95 AND SR-842/BROWARD BLVD; SR-9/I-95 AND SR-858/HALLANDALE BEACH BLVD

Section 9 - Maintenance

## 4098221 SR-824/PEMBROKE ROAD FROM US-441/SR-7 EAST TO I-95 CITY OF HOLLYWOOD

**Non-SIS** 



Work Summary: ROUTINE From: MAINTENANCE

To:

**Lead Agency:** CITY OF HOLLYWOOD 0

**MTP Pg.:** 5-3

Phase	Fund Source	2022	2023	2024	2025	2026	Total
MNT	D	5,000	5,000	5,000	5,000	5,000	25,000
Total	•	5,000	5,000	5,000	5,000	5,000	25,000

Prior Year Cost: 95,887

**Future Year Cost:** 

**Total Project Cost:** 120,887

**Project Description:** REIMBURSEMENT FOR MAINTENANCE ON SR824 CITY OF HOLLYWOOD

Section 10 - FLP: INTERMODAL

### 4233932 BROWARD/I-95 EXPRESS BUS PURCHASE & STATION IMPROVEMENTS

**Non-SIS** 



Work Summary: INTERMODAL HUB From: CAPACITY

To:

**Lead Agency:** BROWARD COUNTY 0

MTP Pg.: 5-4

Total	2026	2025	2024	2023	2022	Fund Source	Phase
851,102	0	0	0	0	851,102	DPTO	CAP
851,102	0	0	0	0	851,102	•	Total

**Prior Year Cost:** 9,829,693

**Future Year Cost:** 

**Total Project Cost:** 10,680,795

**Project Description:** PHASE 2 EXPRESS BUS REPLACEMENT

# Section 11 - MISCELLANEOUS

### 4402322 I-95/MOT/ENHANCED OPERATIONS IN BROWARD & PALM BEACH

**Non-SIS** 



**Work Summary:** OPERATING/ADMIN. From: ASSISTANCE

To:

Responsible Agency Not Available Lead Agency: 0

**MTP Pg.:** 5-3

Total	2026	2025	2024	2023	2022	Fund Source	Phase
800,000	200,000	0	200,000	200,000	200,000	DS	OPS
800,000	200,000	0	200,000	200,000	200,000	•	Total

**Prior Year Cost:** 

**Future Year Cost:** 

**Total Project Cost:** 800,000

**Project Description: HOV ENFORCEMENT** 

### 2314824 I-95/MOT/ENHANCED OPERATIONS IN BROWARD & PALM BEACH

**Non-SIS** 



**Work Summary:** OPERATING/ADMIN. From: ASSISTANCE

To:

Responsible Agency Not Available Lead Agency: 0

**MTP Pg.:** 5-3

Phase	Fund Source	2022	2023	2024	2025	2026	Total
OPS	TOBG	377,918	377,918	377,918	377,918	377,918	1,889,590
OPS	TOBD	377,918	377,918	377,918	377,918	377,918	1,889,590
Total	_	755,836	755,836	755,836	755,836	755,836	3,779,180

**Prior Year Cost:** 

**Future Year Cost:** 

**Total Project Cost:** 3,779,180

**Project Description:** EXEMPT CONTRACT FOR FHP EXPRESS LANES ENFORCEMENT