TRANSPORTATION IMPROVEMENT PROGRAM FY 2022-2026

Municipal Reports
Hallandale Beach

Approved 7/8/2021




Transportation Improvement Program Overview

The Broward Metropolitan Planning Organization (MPO)'s Transportation Improvement Program (TIP) is a five-year program that prioritizes and documents the funding of transportation improvement projects the region expects to build over the next five years. The projects include reconstruction, maintenance, and operation of major highways, arterials, and intersections; maintenance and expansion of the public transit, aviation, and port systems; construction for bicycle paths, and improvements for pedestrians within the Broward region.

The Broward MPO updates the TIP annually and the MPO Board approves the TIP in July every year. The most recently approved TIP by the Board is the FY 2022-2026 TIP. The full TIP document is available at the link https://browardmpo.org/core-products/transportation-improvement-program-tip.

To help municipal partners review and monitor projects in the TIP falling in their jurisdiction, the Broward MPO has extracted a list of projects for each municipality from the FY 2022-2026 TIP. The list presented includes projects that fall in this municipal boundary but exclude county-wide and state-wide projects. The chart to the right illustrates how project information is organized.



The TIP may be revised due to changes in project status, project cost, and/or available revenues. These changes can be either a TIP amendment or an administrative modification. To download most recent Municipal TIP Report, please visit http://browarddev.dtstiptool.com/index.pl



Steps to download the most recent Municipal TIP Report:

- Step 1: Visit http://browarddev.dtstiptool.com/index.pl
- Step 2: Click the tab titled "Database Search"
- Step 3: Next to the "Municipality" search feature, click on the dropdown icon to scroll and select the municipality of your choice.
- Step 4: Once the desired municipality is selected, the table below will filter projects to display only those that are within the municipal boundary. **Click** the "Get Report" button above the table.
- Step 5: A window will appear on your screen where you are presented options on how you would like the information displayed. **Read** through the options and **select** the one of your choice.
- Step 6: Unselect "Cover Page"
- Step 7: **Click** the "Generate Report" button on the bottom right of the window.
- Step 8: A new button will appear on the window, titled "Download Report". **Click** this and you will be directed to a new tab with a downloadable PDF of your customized report.
- Step 9: Enjoy!

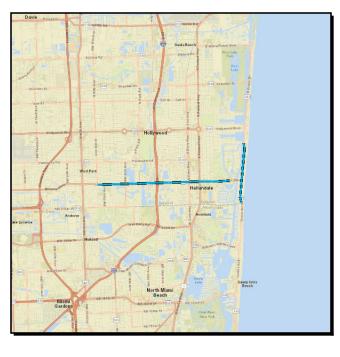
For questions please contact Christopher Restrepo at restrepoc@browardmpo.org or (954) 876-0061.



Section 1 - HIGHWAYS

4469961 INTERSECTION LIGHTING RETROFIT IMPROVEMENT

Non-SIS



Work Summary: LIGHTING From:

To:

Lead Agency: FDOT Length: 6.837

MTP Pg.: 5-36

Phase	Fund Source	2022	2023	2024	2025	2026	Total
RRU	ACSS	0	50,000	211,945	0	0	261,945
CST	ACSS	0	0	1,311,899	0	0	1,311,899
Total	-	0	50,000	1,523,844	0	0	1,573,844

Prior Year Cost: 744,000

Future Year Cost:

Total Project Cost: 2,317,844

Project Description: VARIOUS LOCATIONS WITHIN SOUTHEAST BROWARD COUNTY

4469971 INTERSECTION LIGHTING RETROFIT IMPROVEMENT

Non-SIS



Work Summary: LIGHTING From:

To:

Lead Agency: FDOT Length: 9.958

MTP Pg.: 5-36

Phase	Fund Source	2022	2023	2024	2025	2026	Total
RRU	ACSS	0	88,074	0	0	0	88,074
CST	ACSS	0	0	649,968	0	0	649,968
Total	-	0	88,074	649,968	0	0	738,042

Prior Year Cost: 317,000

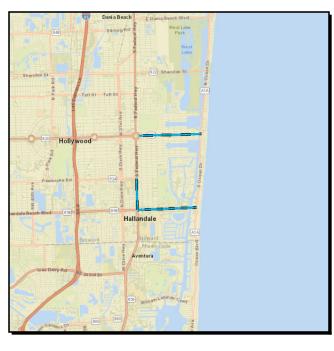
Future Year Cost:

Total Project Cost: 1,055,042

Project Description: VARIOUS LOCATIONS WITHIN SOUTHEAST BROWARD COUNTY

4481321 SOUTHEAST BROWARD RESILIENCY STUDY - PHASE 1 - MULTIPLE LOCATIONS

Non-SIS



Work Summary:	TRANSPORTATION	From:
-	PLANNING	

To:

Lead Agency: **FDOT Length:** 2.324

MTP Pg.: 5-36

Phase	Fund Source	2022	2023	2024	2025	2026	Total
PLN	DDR	0	0	0	0	1,300,000	1,300,000
Total	-	0	0	0	0	1,300,000	1,300,000

Prior Year Cost:

Future Year Cost:

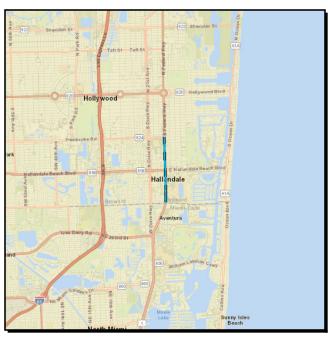
Total Project Cost: 1,300,000

BROWARD 2021 MPO ROADWAY PRIORITY #12, #17, AND #18: SR-820/ HOLLYWOOD BLVD FROM SR-5/US-1 TO SR-A1A; SR-5/US-1 FROM SR-858/HALLANDALE BEACH BLVD TO SR-824/PEMBROKE RD; SR-858/HALLANDALE BEACH BLVD FROM **Project Description:**

SR-5/US-1 TO SR-A1A

4476741 SR-5/US-1 FROM MIAMI-DADE/BROWARD COUNTY LINE TO SR-824/PEMBROKE ROAD

Non-SIS



Work Summary: RESURFACING From:

To:

Lead Agency: FDOT **Length:** 0.838

MTP Pg.: 5-36

Total	2026	2025	2024	2023	2022	Fund Source	Phase
43,448	0	0	0	0	43,448	DIH	PE
460,033	0	0	0	0	460,033	DDR	PE
3,604,807	0	3,604,807	0	0	0	DS	CST
113,986	0	113,986	0	0	0	DIH	CST
4,222,274	0	3,718,793	0	0	503,481	_	Total

Prior Year Cost:

Future Year Cost:

Total Project Cost: 4,222,274

Project Description:

4417591 **SR-84 RAIL MONITORING & 4 FEC CROSSINGS**

Non-SIS



ITS COMMUNICATION SYSTEM **Work Summary:** From:

Lead Agency: **FDOT** Length: 1.71

MTP Pg.: 5-3

To:

Phase	Fund Source	2022	2023	2024	2025	2026	Total
CST	DITS	0	1,298,737	0	0	0	1,298,737
CST	DIH	0	56,868	0	0	0	56,868
CST	DDR	0	383,173	0	0	0	383,173
Total	_	0	1,738,778	0	0	0	1,738,778

531,622 **Prior Year Cost:**

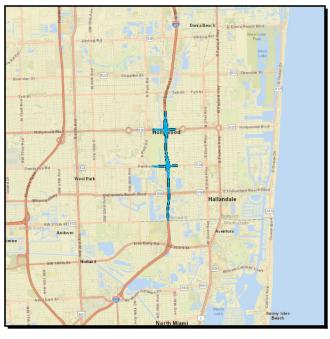
Future Year Cost:

Total Project Cost: 2,270,400

Project Description: CROSSINGS: OAKLAND PARK BLVD, SUNRISE BLVD, PEMBROKE ROAD, HALLANDALE BEACH BLVD 2019 MPO PRIORITY #16/TSM&O

4369031 SR-9/I-95 FR MD/BROW LINE TO N OF SR-820/HOLLYWOOD BLVD

Non-SIS



Work Summary: PD&E/EMO STUDY From:

To:

Lead Agency: **Length:** 6.651 **FDOT**

MTP Pg.: 5-5

Phase	Fund Source	2022	2023	2024	2025	2026	Total
PE	DDR	4,212,108	0	0	0	0	4,212,108
PE	ACNP	8,555,799	0	0	0	0	8,555,799
Total	-	12,767,907	0	0	0	0	12,767,907

Prior Year Cost: 6,754,868

Future Year Cost:

Total Project Cost: 19,522,775

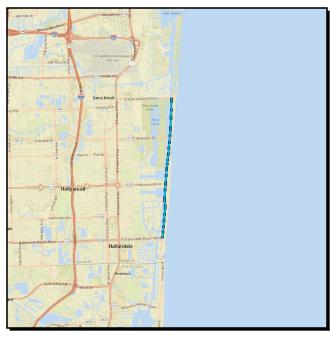
Project Description:

EVALUATE POTENTIAL INTERCHANGE RAMP MODIFICATION AT HALLANDALE BEACH BLVD, PEMBROKE ROAD, AND HOLLYWOOD BLVD. IMPROVEMENTS AT THE ADJACENT INTERSECTIONS UPSTREAM AND DOWNSTREAM OF THE RAMP TERMINALS. COLLECTOR DISTRIBUTOR (CD) ROAD SYSTEM IN THE NB & SB DIRECTIONS BETWEEN HALLANDALE BEACH

AND HOLLYWOOD BLVD. R/W NEEDED

4485741 SR-A1A S OF SR-858/HALLANDALE BEACH BLVD TO N OF SR-A1A/DANIA BEACH BV

Non-SIS



Work Summary: DRAINAGE From: IMPROVEMENTS

To:

Lead Agency: FDOT Length: 4.694

MTP Pg.: 5-36

Phase	Fund Source	2022	2023	2024	2025	2026	Total
PE	DIH	15,810	0	0	0	0	15,810
PE	DDR	43,667	0	0	0	0	43,667
PE	SU	43,667	0	0	0	0	43,667
PE	LF	80,066	0	0	0	0	80,066
CST	DIH	0	39,209	0	0	0	39,209
CST	DDR	0	296,072	0	0	0	296,072
CST	LF	0	520,400	0	0	0	520,400
CST	SU	0	296,072	0	0	0	296,072
Total	_	183,210	1,151,753	0	0	0	1,334,963

Prior Year Cost:

Future Year Cost:

Total Project Cost: 1,334,963

Project Description: SEAWALLS & PUMP; LFA WITH CITY OF HOLLYWOOD 2021 MPO PRIORITY #13

4485761 SR-A1A S OF SR-858/HALLANDALE BEACH BV TO N OF SR-A1A/DANIA BEACH BV

Non-SIS



Work Summary: DRAINAGE From: IMPROVEMENTS

To:

Lead Agency: FDOT Length: 4.694

MTP Pg.: 5-36

Phase	Fund Source	2022	2023	2024	2025	2026	Total
PE	DIH	28,277	0	0	0	0	28,277
PE	DDR	44,910	0	0	0	0	44,910
PE	SU	44,910	0	0	0	0	44,910
PE	LF	209,580	0	0	0	0	209,580
CST	DIH	0	70,127	0	0	0	70,127
CST	DDR	0	313,815	0	0	0	313,815
CST	LF	0	1,362,201	0	0	0	1,362,201
CST	SU	0	313,815	0	0	0	313,815
Total	_	327,677	2,059,958	0	0	0	2,387,635

Prior Year Cost:

Future Year Cost:

Total Project Cost: 2,387,635

Project Description: PUMPS; LFA WITH CITY OF HOLLYWOOD 2021 MPO PRIORITY #13

4485771 SR-A1A/DANIA BCH BLVD S OF SR-858/HALLANDALE BCH BLVD TO N OF SR-A1A

Non-SIS



Work Summary: DRAINAGE From: IMPROVEMENTS

To:

Lead Agency: FDOT Length: 6.799

MTP Pg.: 5-36

Phase	Fund Source	2022	2023	2024	2025	2026	Total
PE	DIH	14,138	14,138	0	0	0	28,276
PE	DDR	44,910	0	0	0	0	44,910
PE	SU	44,910	0	0	0	0	44,910
PE	LF	209,580	0	0	0	0	209,580
CST	DS	0	0	0	331,976	0	331,976
CST	DIH	0	0	0	74,184	0	74,184
CST	LF	0	0	0	1,441,038	0	1,441,038
CST	SU	0	0	0	331,976	0	331,976
Total	_	313,538	14,138	0	2,179,174	0	2,506,850

Prior Year Cost:

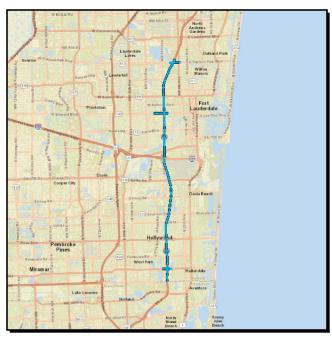
Future Year Cost:

Total Project Cost: 2,506,850

Project Description: PUMPS; LFA WITH CITY OF HOLLYWOOD, GOES W/ 446199-1 2021 MPO PRIORITY #13

4441171 **TSM&O GENERATOR INTEGRATION - 3 LOCATIONS**

Non-SIS



Work Summary: MISCELLANEOUS CONSTRUCTION From:

To:

Lead Agency: **FDOT Length:** 2.303

MTP Pg.: 5-3

Phase	Fund Source	2022	2023	2024	2025	2026	Total
CST	DIH	60,952	0	0	0	0	60,952
CST	DDR	1,410,427	0	0	0	0	1,410,427
Total	_	1,471,379	0	0	0	0	1,471,379

Prior Year Cost: 445,867

Future Year Cost:

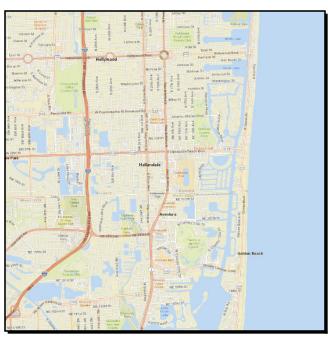
Total Project Cost: 1,917,246

Project Description: SR-9/I-95 AND SR-816/OAKLAND PARK BLVD; SR-9/I-95 AND SR-842/BROWARD BLVD; SR-9/I-95 AND SR-858/HALLANDALE BEACH BLVD

Section 3 - FLP: TRANSIT

4482841 CITY OF HALLANDALE BCH SERVICE DEVELOPMENT ELECTRIC FLEET ENHANCEMENTS

Non-SIS



Work Summary: OPERATING FOR FIXED From:

ROUTE

To:

Lead Agency: CITY OF HOLLANDALE 0

BEACH

MTP Pg.: 4-11

Phase	Fund Source	2022	2023	2024	2025	2026	Total
OPS	DPTO	779,000	0	0	0	0	779,000
OPS	LF	779,000	0	0	0	0	779,000
Total	-	1,558,000	0	0	0	0	1,558,000

Prior Year Cost:

Future Year Cost:

Total Project Cost: 1,558,000

Project Description: SERVICE DEVELOPMENT ELECTRIC FLEET CAPACITY ENHANCEMENTS

Section 8 - TRANSPORTATION PLANNING

4417331 **A1A MULTIMODAL STUDY Non-SIS**



Work Summary:	URBAN CORRIDOR	From:
•	PLANNING	

To:

Lead Agency: **FDOT Length:** 30.253

MTP Pg.: 5-3

Total	2026	2025	2024	2023	2022	Fund Source	Phase
800,000	0	0	0	800,000	0	DDR	PLN
800,000	0	0	0	800,000	0		Total

Prior Year Cost:

Future Year Cost:

Total Project Cost: 800,000

SR-858/HALLANDALE BEACH BLVD TO SR-810/HILLSBORO BLVD INCLUDES RESILIENCY COMPONENT-2021 BROWARD MPO ROADWAY PRIORITY #13; SR-A1A FROM HALLANDALE BEACH BLVD TO SOUTH OF ARIZONA STREET IS R/W NEEDED **Project Description:**

Section 10 - FLP: INTERMODAL

4233932 BROWARD/I-95 EXPRESS BUS PURCHASE & STATION IMPROVEMENTS

Non-SIS



Work Summary: INTERMODAL HUB From: CAPACITY

To:

Lead Agency: BROWARD COUNTY 0

MTP Pg.: 5-4

Total	2026	2025	2024	2023	2022	Fund Source	Phase
851,102	0	0	0	0	851,102	DPTO	CAP
851,102	0	0	0	0	851,102	•	Total

Prior Year Cost: 9,829,693

Future Year Cost:

Total Project Cost: 10,680,795

Project Description: PHASE 2 EXPRESS BUS REPLACEMENT