

move people & goods • create jobs • strengthen communities

MTP Draft Cost Feasible Plan (2 of 3)

MPO Board April 11, 2019

BrowardMPO.org

REQUEST FROM MPO BOARD

- Today's meeting
 - Information item for discussion
- May meeting
 - Endorsement of Draft Cost Feasible Plan
 - Will allow staff to verify "program ready" elements for projects and conduct outreach







GUIDING PRINCIPLES

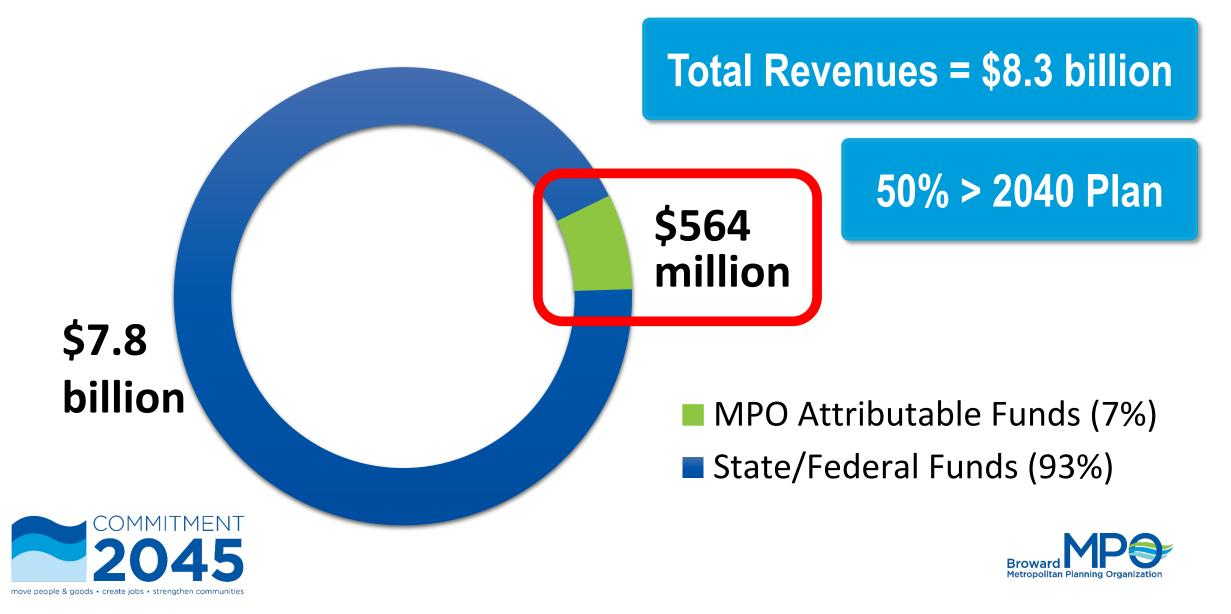
- Use project prioritization process to guide the 2045 Cost Feasible Plan
- Enhance engagement of Committees and MPO Board throughout the MTP development process
- Optimize the use of MPO Attributable Funds to complement available state and county funds



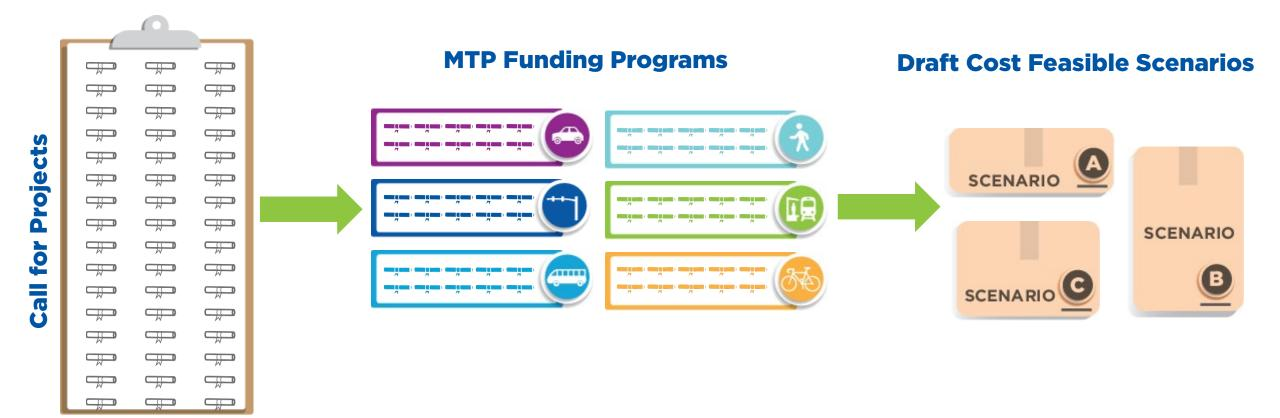




TOTAL REVENUES (2045 MTP)



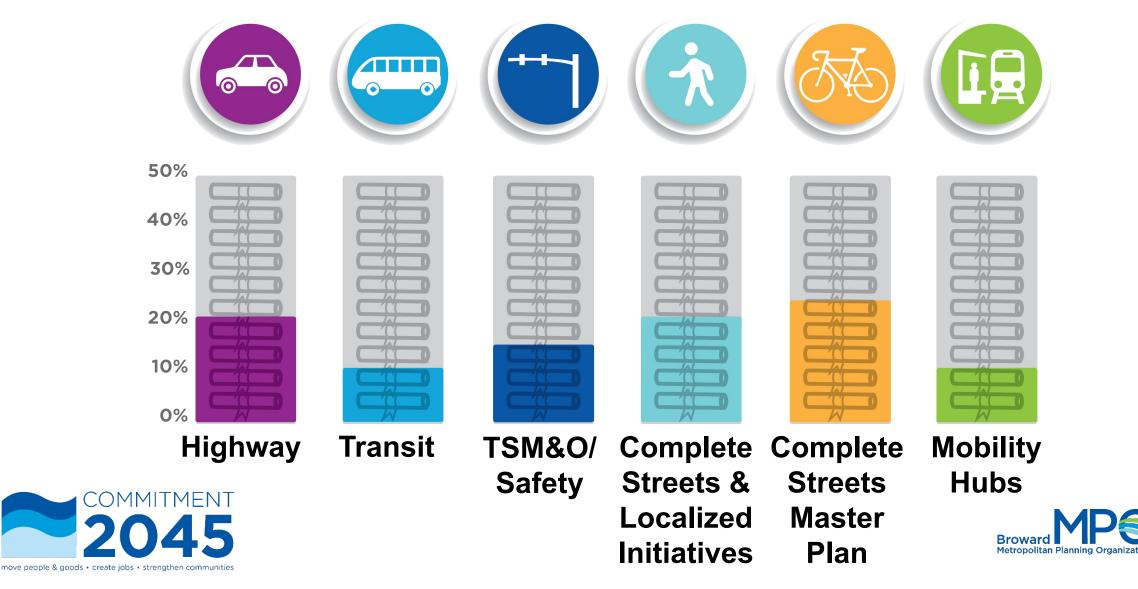
DRAFT COST FEASIBLE PLAN








ALLOCATE REVENUES TO FUNDING PROGRAMS



SCENARIO 1 – BASELINE

- Board Engagement Forum January 10, 2019
- Preliminary allocation from MPO Board used as a baseline for staff
- Funding allocation spread across funding programs
- Does not sufficiently address:
 - Complete Streets Master Plan
 - Safety










SCENARIO 2 – COMPLEMENTARY INVESTMENTS

- Complements available state/county funding
- Increases allocation to Complete Streets Master Plan
- Optimizes allocation to Transit in response to County Surtax Plan
- Sustains some MPO Attributable funding for County and local highway projects
- Sustains funding for other programs







SCENARIO 3 – COMPLETE STREETS & SAFETY EMPHASIS

- No MPO Attributable funds for highway projects
- Increases allocation to Safety, CSLIP, & CSMP
- TAC expressed interest in this scenario









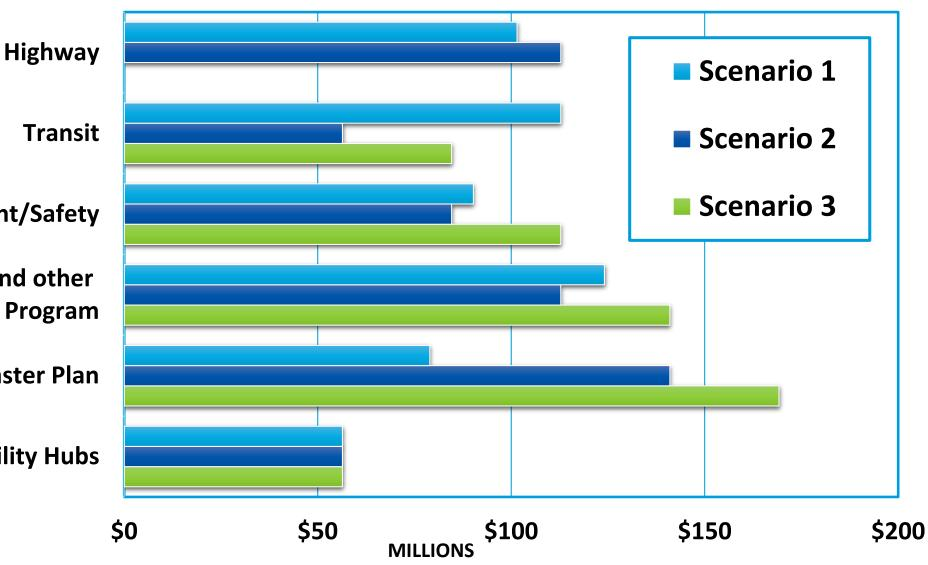
MPO ATTRIBUTABLE FUNDS BY SCENARIO

System Management/Safety

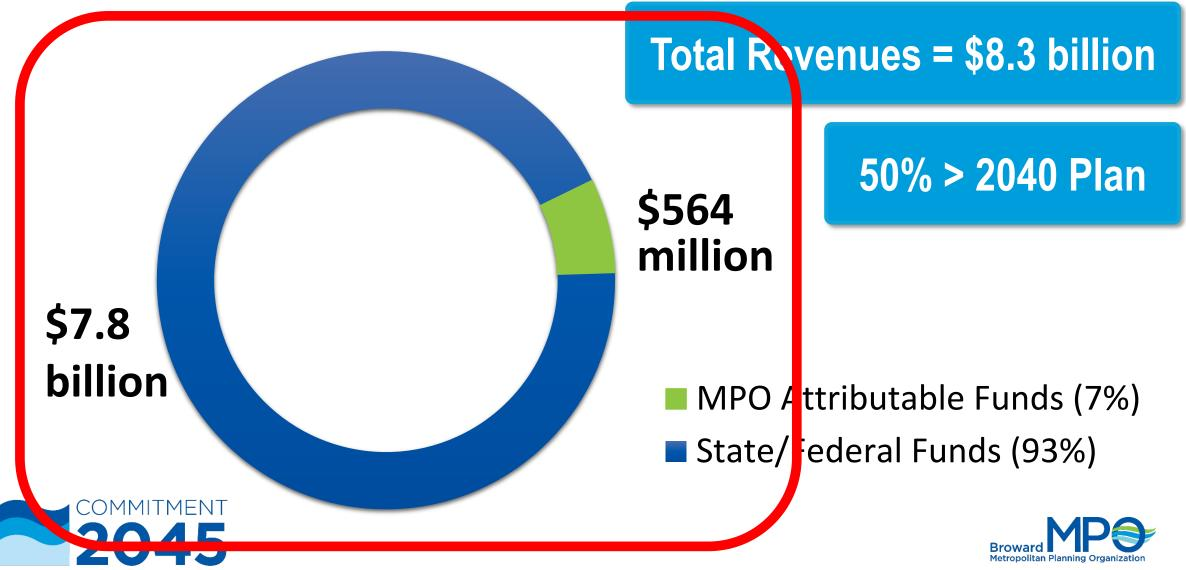
Complete Streets and other Localized Initiatives Program

Complete Streets Master Plan

Mobility Hubs



TOTAL REVENUES (2045 MTP)



move people & goods • create jobs • strengthen communities

SCENARIO COMPARISON (TOTAL REVENUES)

Funding Program	Number of Projects		
	Scenario 1		
Highway	SIS Plan + 42		
Transit	BCT Funds + 8		
TSM&O/Safety	TBD		
CSLIP	88		
CSMP	14% of CSMP		
Mobility Hubs	TBD		





SCENARIO COMPARISON (TOTAL REVENUES)

Funding Program	Number of Projects		
	Scenario 1	Scenario 2	
Highway	SIS Plan + 42	SIS Plan + 42	
Transit	BCT Funds + 8	BCT Funds + 4	
TSM&O/Safety	TBD	TBD	
CSLIP	88	91	
CSMP	14% of CSMP	21% of CSMP	
Mobility Hubs	TBD	TBD	





SCENARIO COMPARISON (TOTAL REVENUES)

Funding Program	Number of Projects			
	Scenario 1	Scenario 2	Scenario 3	
Highway	SIS Plan + 42	SIS Plan + 42	SIS Plan + 37	
Transit	BCT Funds + 8	BCT Funds + 4	BCT Funds + 4	
TSM&O/Safety	TBD	TBD	TBD	
CSLIP	88	91	97	
CSMP	14% of CSMP	21% of CSMP	24% of CSMP	
Mobility Hubs	TBD	TBD	TBD	





WHAT DO WE LEARN FROM THE SCENARIOS?

- MPO Attributable Funds are limited
 - \$564 million (7% of total funding)
- Variations in scenario percentages result in small overall funding changes
- Small percentage changes yield little
 practical difference
- Consider tradeoffs across the MPO funding programs
- Still an important policy decision





STAFF RECOMMENDATION FOR MPO ATTRIBUTABLE FUNDS (SCENARIO 2)

- Optimizes MPO attributable funds in relation to existing/future transportation investments
- Increase funding for safety
- Sustain some funding for County and local highway projects
- Continue investing in CSLIP and CSMP
- Initiate Mobility Hub funding program
- Use CSLIP, CSMP, & Mobility Hubs funding to enhance access to transit



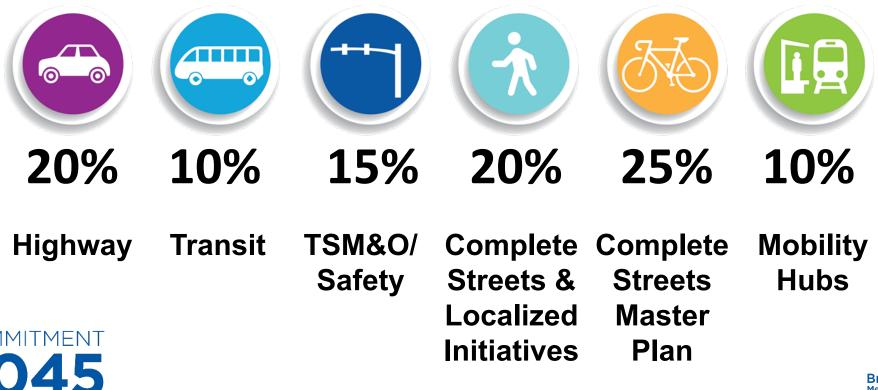




STAFF RECOMMENDATION FOR MPO ATTRIBUTABLE FUNDS

move people & goods • create jobs • strengthen communiti

Scenario 2: Optimization of Complementary Investments





COST FEASIBLE PLAN DEVELOPMENT – NEXT STEPS









move people & goods • create jobs • strengthen communities

Discussion

