

MTP Project Prioritization – Part II

MPO Board November 14, 2018

WHAT ARE YOU APPROVING TODAY?

- Approving the Commitment 2045
 Metropolitan Transportation Plan
 (MTP) Project Prioritization
 Process
- Not approving the final criteria
 - Draft criteria will be refined and calibrated with input from the TAC (Steering Committee), CAC, and MPO Board
 - Real-world evaluation of draft project list



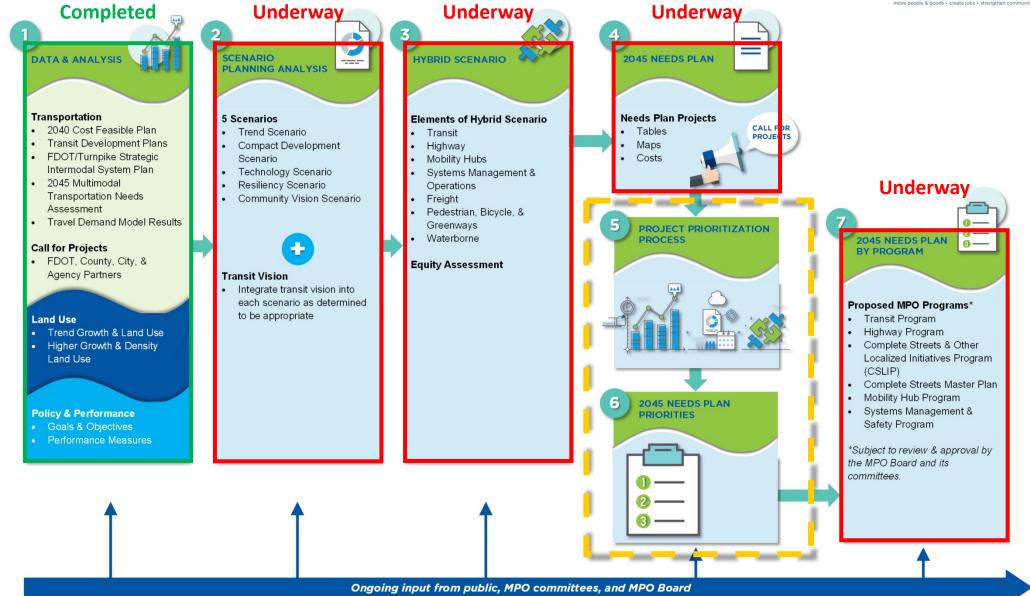




DRAFT

Broward MPO Commitment 2045 Metropolitan Transportation Plan Needs Assessment Process





PROJECT PRIORITIZATION: OBJECTIVES



Provide decision makers with the best information available



Align system-level planning goals, performance measures, corridor needs,
 and project impacts



Adapt to changing demographics, policies, and budgetary constraints




Guide investment through a "mode-neutral" assessment process





MODE-NEUTRAL PARADIGM SHIFT

















PROJECT PRIORITIZATION: OVERVIEW

The project prioritization framework is intended to assist the MPO and its partner agencies in determining how well each transportation project (regardless of mode) reflects the planning factors, goals and values of our regional transportation vision.

Structured Decision Making Process

Replicable Evaluation & Assessment

Clear & Comprehensive Criteria

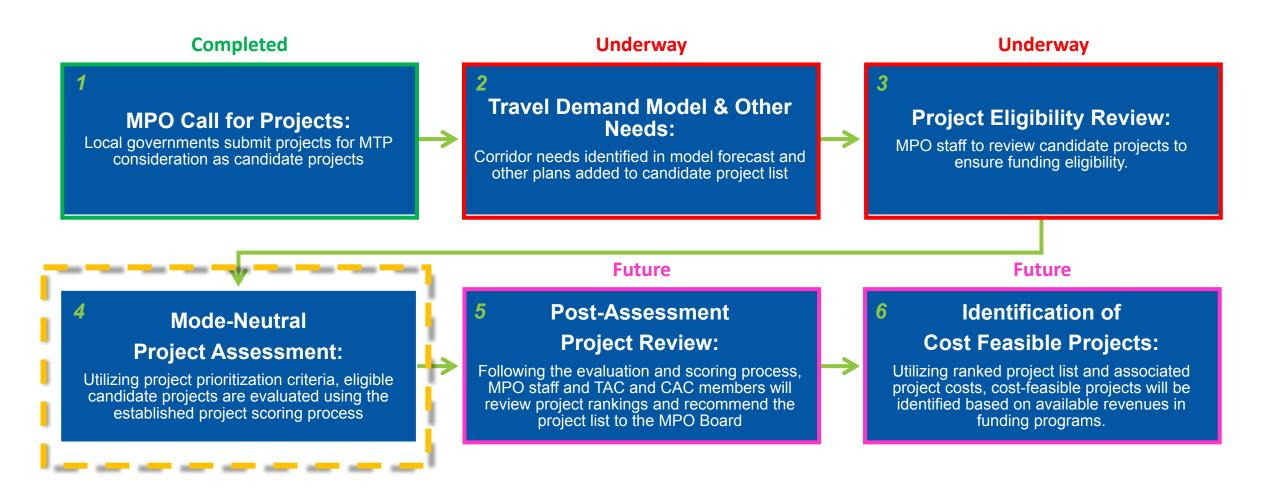
Objective & Quantitative Scoring

Tied to Performance Measurement





PROJECT PRIORITIZATION: PROCESS







PLANNING & PRIORITIZATION FACTORS

An approach to group and categorize project scoring criteria based on the MTP's broader scenario planning themes, new Federal Planning Factors, and <u>connects adopted MTP</u>

<u>Goals & Objectives to Project Investment Decisions.</u>

These include:

- Mobility Providing high speed and reliable travel between places; tend to be longer trips.
- Accessibility Providing access and circulation within higher density, mixed use places; tend to be shorter trips.
- Safety Reducing the number and severity of crashes.
- Equity Ensuring that benefits and impacts are shared among Broward's population.
- Environmental Stewardship Protecting the natural and built environment.
- Economic Vitality Supporting economic activity and businesses.





PROJECT PRIORITIZATION: FRAMEWORK

Simple Scoring

Guidelines to be established to ensure replicable scoring process.
Scoring is additive for planning factors



Normalization

Accounts for variance in max. points awarded in each factor category



Weighting

Represents overall preference of factors in relation to one another







PROJECT PRIORITIZATION: CRITERIA

Mobility

SOV Travel | VMT Reduction | Person Capacity | Peak Period Delay & Transit Travel Time

Accessibility

Transit Ridership | Activity Center Access & Reliability | Multimodal Connectivity

Safety

Multimodal Safety
(Addressing existing high-crash locations and factors which adversely impact safety)

Equity

Distribution of Transit Service
Frequency* | Transit Service* |
Travel Time Savings* | Multimodal
Safety* | Community Impacts

* within identified "Equity Areas"

Environment

Sea Level Rise Mitigation |
GHG and Precursor Emissions |
Wetland/Natural Habitats |
Cultural and Historical Resources

Economy

Freight & Goods Movement |
State of Good Repair |
Economic Development





PROJECT PRIORITIZATION: FRAMEWORK

Simple Scoring

Guidelines to be established to ensure replicable scoring process.
Scoring is additive for planning factors



Normalization

Accounts for variance in max. points awarded in each factor category



Weighting

Represents overall preference of factors in relation to one another







PROJECT PRIORITIZATION: WEIGHTING EXERCISE

NOTE THE RESULTS FROM THIS EXERCISE WILL BE USED TO INFORM THE MTP TEAM IN THE DEVELOPMENT OF THE FINAL PLANNING FACTOR WEIGHTING AND WILL BE SHARED WITH THE MPO BOARD





PROJECT PRIORITIZATION: WEIGHTING

Planning Factors	Weighting
Mobility Providing high speed and reliable travel between places; tend to be longer trips.	
Accessibility Providing access and circulation within higher density, mixed use places; tend to be shorter trips.	
Safety Reducing the number and severity of crashes.	
Equity Ensuring that benefits and impacts are shared among Broward's population.	
Environmental Stewardship Protecting the natural and built environment.	
Economic Vitality Supporting economic activity and businesses.	
Total	100%





PROJECT PRIORITIZATION: FRAMEWORK*

Planning Factors	TAC Findings	CAC Findings	MPO Findings	LCB Findings	CM Findings	Avg. Findings
Mobility Providing high speed and reliable travel between places; tend to be longer trips.	19.0%	20.3%	22.0%	19.7%	%	%
Accessibility Providing access and circulation within higher density, mixed use places; tend to be shorter trips.	18.3%	19.6%	18.0%	25.4%	%	%
Safety Reducing the number and severity of crashes.	19.8%	20.6%	17.0%	17.5%	%	%
Equity Ensuring that benefits and impacts are shared among Broward's population.	15.0%	14.0%	13.0%	15.0%	%	%
Environmental Stewardship Protecting the natural and built environment.	12.4%	13.4%	12.0%	13.2%	%	%
Economic Vitality Supporting economic activity and businesses.	15.5%	12.1%	18.0%	9.2%	%	%
	100%**	100%**	100%**	100%**	100%**	100%**

^{*} MPO Board and City Manager feedback is still ongoing and will be finalized at the Nov. 14th meeting. Results may change

^{**}Results may not add up to 100 due to rounding

NEXT STEPS

- Project-level data gathering
- Begin initial assessment and scoring process
- Draft list of prioritized projects
- Coordination with regional modeling (SERPM) team







WHAT ARE YOU APPROVING TODAY?

- Approving the Commitment 2045
 Metropolitan Transportation Plan
 (MTP) Project Prioritization
 Process
- Not approving the final criteria
 - Draft criteria will be refined and calibrated with input from the TAC (Steering Committee), CAC, and MPO Board
 - Real-world evaluation of draft project list





