

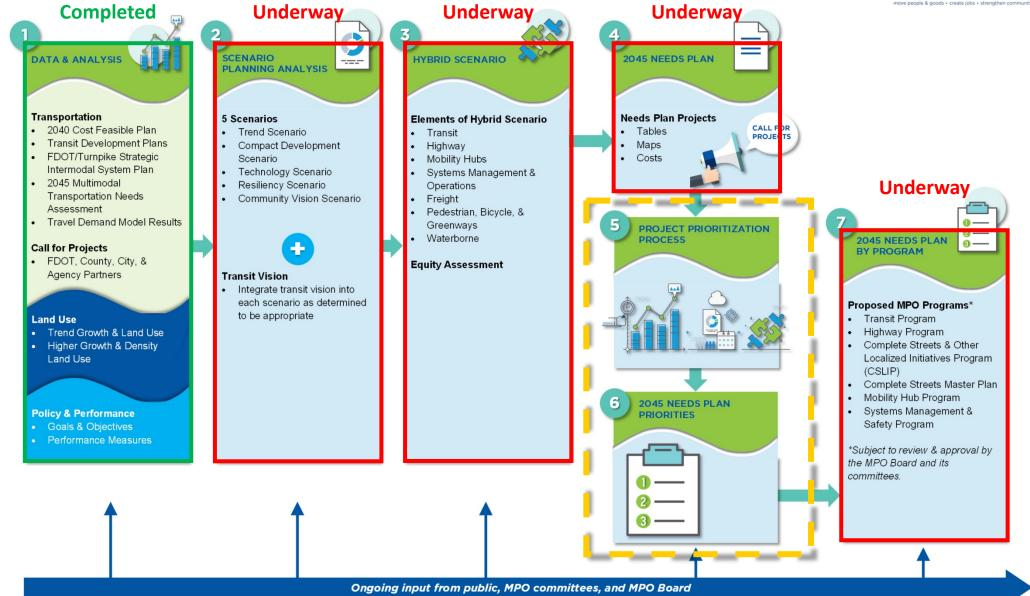
MTP Project Prioritization – Part II

Technical Advisory Committee/Citizens' Advisory Committee
October 24, 2018

DRAFT

Broward MPO Commitment 2045 Metropolitan Transportation Plan Needs Assessment Process





PROJECT PRIORITIZATION: OBJECTIVES



Provide decision makers with the best information available



Align system-level planning goals, performance measures, corridor needs,
 and project impacts



Adapt to changing demographics, policies, and budgetary constraints




Guide investment through a "mode-neutral" assessment process





MODE-NEUTRAL PARADIGM SHIFT

















PROJECT PRIORITIZATION: OVERVIEW

The project prioritization framework is intended to assist the MPO and its partner agencies in determining how well each transportation project (regardless of mode) reflects the planning factors, goals and values of our regional transportation vision.

Structured Decision Making Process

Replicable Evaluation & Assessment

Clear & Comprehensive Criteria

Objective & Quantitative Scoring

Tied to Performance Measurement





PLANNING & PRIORITIZATION FACTORS

An approach to group and categorize project scoring criteria based on the MTP's broader scenario planning themes, new Federal Planning Factors, and <u>connects adopted MTP</u>

<u>Goals & Objectives to Project Investment Decisions.</u>

These include:

- Mobility Providing high speed and reliable travel between places; tend to be longer trips.
- Accessibility Providing access and circulation within higher density, mixed use places; tend to be shorter trips.
- Safety Reducing the number and severity of crashes.
- Equity Ensuring that benefits and impacts are shared among Broward's population.
- Environmental Stewardship Protecting the natural and built environment.
- Economic Vitality Supporting economic activity and businesses.





PROJECT PRIORITIZATION: FRAMEWORK

Simple Scoring

Guidelines to be established to ensure replicable scoring process.
Scoring is additive for planning factors



Normalization

Accounts for variance in max. points awarded in each factor category



Weighting

Represents overall preference of factors in relation to one another







PROJECT PRIORITIZATION: FRAMEWORK

Planning Factors	TAC Findings	CAC Findings	MPO Findings	LCB Findings	Avg. Findings
Mobility Providing high speed and reliable travel between places; tend to be longer trips.	19.0%	20.3%	%	%	%
Accessibility Providing access and circulation within higher density, mixed use places; tend to be shorter trips.	18.3%	19.6%	%	%	%
Safety Reducing the number and severity of crashes.	19.8%	20.6%	%	%	%
Equity Ensuring that benefits and impacts are shared among Broward's population.	15.0%	14.0%	%	%	%
Environmental Stewardship Protecting the natural and built environment.	12.4%	13.4%	%	%	%
Economic Vitality Supporting economic activity and businesses.	15.5%	12.1%	%	%	%
	100%	100%	100%	100%	100%

PROJECT PRIORITIZATION: FRAMEWORK

Simple Scoring

Guidelines to be established to ensure replicable scoring process.
Scoring is additive for planning factors



Normalization

Accounts for variance in max. points awarded in each factor category



Weighting

Represents overall preference of factors in relation to one another







PROJECT PRIORITIZATION: CRITERIA

Mobility

SOV Travel | VMT Reduction | Person Capacity | Peak Period Delay & Transit Travel Time

Accessibility

Transit Ridership | Activity Center Access & Reliability | Multimodal Connectivity

Safety

Multimodal Safety
(Addressing existing high-crash locations and factors which adversely impact safety)

Equity

Distribution of Transit Service
Frequency* | Transit Service* |
Travel Time Savings* | Multimodal
Safety* | Community Impacts

* within identified "Equity Areas"

Environment

Sea Level Rise Mitigation |
GHG and Precursor Emissions |
Wetland/Natural Habitats |
Cultural and Historical Resources

Economy

Freight & Goods Movement |
State of Good Repair |
Economic Development





PROJECT PRIORITIZATION: CRITERIA EXAMPLE

Accessibility Criteria:

Criteria	Asse	Assessment Scoring			
Category	Pts	Description			
Transit Ridership	+2	Project will increase transit ridership in corridor.			
	+1	Project may increase transit ridership in corridor.			
	0	Project has no impact on transit ridership in corridor.			
	-1	Project may reduce transit ridership in corridor.			
Activity Center Access and Reliability	+2	Project will improve peak hour travel time or transit frequency to key activity center(s).			
	+1	Project may improve peak hour travel time or transit frequency to key activity center(s).			
	0	Project has no impact on peak hour travel time or transit frequency to key activity center(s).			
	-1	Project may degrade peak hour travel time or transit frequency to key activity center(s).			
Multimodal Connectivity	+2	Enhances access and connections between at least two modes. Or, a project that improves mobility for two or more modes.			
	+1	Enhances access and connections for bicycle, pedestrian, or transit travel.			
	0	No significant impact on multimodal access or connectivity.			
	-1	Creates barrier to multimodal connections.			

Candidate Project Description & Attributes:

- Roadway widening project from 2 to 4-lanes.
- Sidewalk and bike lanes already exist within project limits.
- Project segment connects to and is adjacent to identified key activity center.

Illustrative Example – Raw Scoring Results:

Transit Ridership = 0

Why: Roadway capacity project will not increase ridership.

Activity Center Access and Reliability: +2

Why: Roadway capacity will improve peak hour travel times

to identified key activity center.

Multimodal Connectivity: 0

Why: Roadway capacity does not impact access or connectivity since sidewalk and bike lanes already exist.





PROJECT PRIORITIZATION: SCORECARD

- Negative planning factor group scores adjusted to zero in normalization step
- Weighting applied following additive scoring process
- Total maximum project score = 100

Project Name & Limits:	Hypothetical Avenue (Here to There)						
Description:	Widen from 2 to 4-Lanes						
Planning Factor	Raw Score / Max Score	Normalized Score	Weighting*	Weighted Score			
Mobility	6/8	0.750	20.0	15.00			
Accessibility	2/6	0.333	20.0	6.67			
Safety	2/2	1.000	25.0	25.00			
Equity	-1/8	0.000	15.0	0.00			
Environment	0/4	0.000	10.0	0.00			
Economy	3/5	0.600	10.0	6.00			
Total Weighted Score =				52.67			

^{*} Illustrative weighting for presentation/discussion purposes only

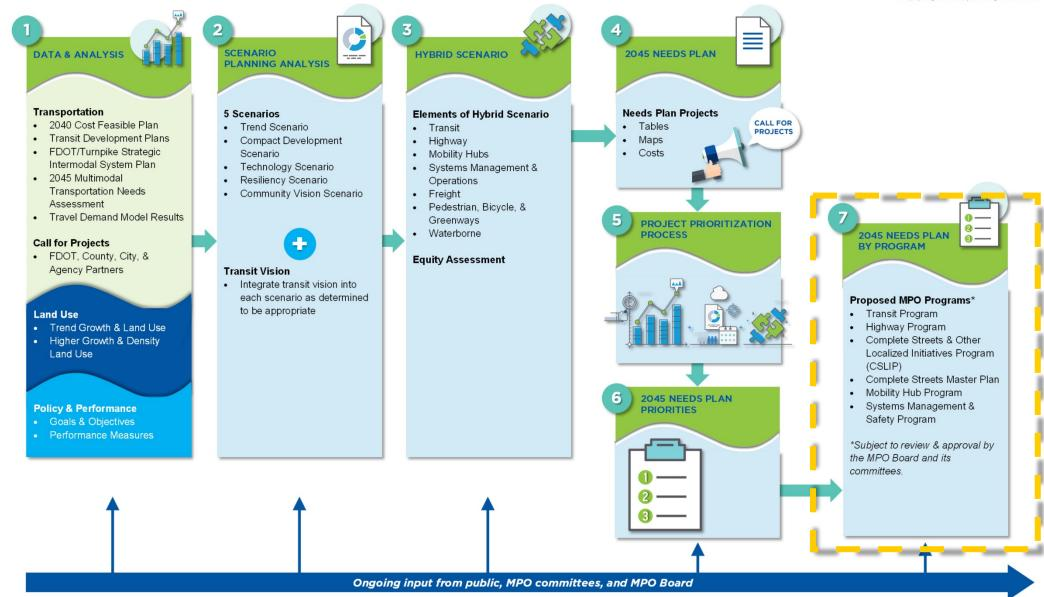




DRAFT

Broward MPO Commitment 2045 Metropolitan Transportation Plan Needs Assessment Process

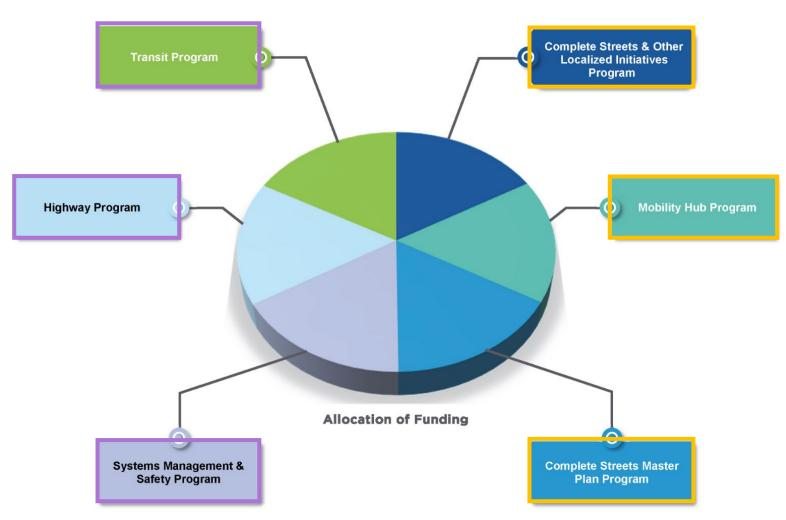




NEEDS ASSESSMENT PROCESS: FUNDING PROGRAMS

- 6 Proposed Programs
 - 3 New Programs
 - 3 Existing Programs
- Project Prioritization will only apply to the 3 New Programs
- Funding Allocation Options to be Developed
- MPO Board Consideration of Funding Allocation Options





NEXT STEPS

- Project-level data gathering
- Begin initial assessment and scoring process
- Draft list of prioritized projects
- Coordination with regional modeling (SERPM) team





