# FISCAL YEAR MUNICIPAL SURTAX CAPITAL PROJECTS PRIORITIES





## Legend:

<u>Project Ranking</u> - #1-110 represent MPO Surtax Services recommendations for fiscal year 2020 and consider construction readiness and utilized "rounds" to ensure equity among municipalities. Project #111-510 have not been evaluated for funding readiness and require additional evaluation and analysis. They also include city requested "holds" and "swaps."

<u>Municipality</u> – requesting / sponsor municipality.

Project Number -a unique project identifier. Projects with numbers that include ".x" reflect multi-part projects.

<u>Project Name</u> - provided by municipality.

Work Mix - primary type of work.

Phase - Municipality identified first phase of work (Planning, Design, Right-of-way, or Construction) required.

<u>Fiscal Year 2020 Recommendation</u> - indicates recommend year and phase of work being recommended. Projects identified as Rank, Swap or Hold have not been reviewed for funding readiness and require additional analysis before being recommended for funding in future fiscal years.

Surtax Plan Estimate - cost estimate provided by municipality to County when originally submitting project for inclusion in the Surtax Financial Plan.

Recommended Phase Funding - dollar amount being recommended for funding based upon the Phase required (see notes on calculations) and latest cost estimates provided by municipalities. This amount does not fully fund projects except in the case of construction phase projects.

## Notes:

- (1) The Municipal Surtax Capital Projects Priorities (Fiscal Year 2020) was developed by the Broward MPO Surtax Services in partnership with the municipalities in Broward County. All project information was provided by the municipalities.
- (2) All projects were provided by Broward County and were contained in the Surtax Plan approved by the voters in November 2018.
- (3) The Municipal Surtax Capital Projects Priorities (Fiscal Year 2020), consistent with the Surtax Ordinance, the Tri-Party Interlocal Agreement, and Bi-Party Interlocal Agreement, is the output of the data-driven ranking tool utilizing the evaluation criteria, point distribution, and program readiness approach established in coordination with the municipalities.
- (4) Projects with numbers that include ".x" reflect multi-part projects.
- (5) As directed by Broward County, the following percentages are used to calculate the recommended phase funding since the projects in the Surtax Plan are assumed to be the total cost of the required phase(s) to complete the project:
  - Planning: 3% of the total cost of the project in the Surtax Plan.
  - Design: 12% of the total cost of the project in the Surtax Plan.
  - Construction (includes CEI): 85% of the total cost of the project in the Surtax Plan.
  - Right-of-way phase costs are project specific.
- (6) The Broward MPO Surtax Services selected the Cycle 1 (Fiscal Year 2020) funding goal of \$70 \$80 million of the total \$120 million available (30-Year Surtax Financial Plan) since the County did not provide specific guidance. This goal was selected to allow for adequate funds for Community Shuttle Bus and Rehabilitation and Maintenance projects to be funded by the County.

# **Broward MPO Surtax Services**

Project Ranking	g Municipality	Project Number	Project Name	Work Mix	Phase	Fiscal Year 2020 Recommendation	Surtax Plan Estimate	Recommended Phase Funding
18	Pembroke Park	PPRK-002	S.W. 25th St. Stormwater Impr. (Ph II)	Resiliency Improvements	Construction	YEAR 1-Construction	\$1,075,000	\$1,075,115
51	Pembroke Park	PPRK-010	Bike Lane And Sidewalk Improvements	Bicycle Pedestrian Infrastructure	Design	YEAR 1-Design	\$250,000	\$30,000
76	Pembroke Park	WPRK-009	52 Ave Complete Streets	Bicycle Pedestrian Infrastructure	Design	YEAR 1-Design	\$1,200,000	\$144,000
102	Pembroke Park	PPRK-008	County Line Road Storm Water Connection	Resiliency Improvements	Design	YEAR 1-Design	\$750,000	\$90,000
295	Pembroke Park	PPRK-011	Mast Arm HB Blvd/S.W. 48th Avenue	Resiliency Improvements	Design	RANK	\$300,000	
310	Pembroke Park	PPRK-009	Dale Village Storm Water Connection	Resiliency Improvements	Design	RANK	\$275,000	
311	Pembroke Park	PPRK-003	Park Road Paving Drainage Improvements	Resiliency Improvements	Design	RANK	\$1,875,000	
346	Pembroke Park	PPRK-007	John P. Lyons Ln Stormwater Improvements	Resiliency Improvements	Design	RANK	\$700,000	





Move People & Goods | Create Jobs | Strengthen Communities

RANK Projects requested by municipalities to be ranked for funding.

**HOLD** Projects requested by municipalities to be put on hold from funding for various reasons.

**SWAP** Projects requested by municipalities to be swapped out in February 2021.

YEAR 1 Projects that are recommended for funding in Fiscal Year 2020.

#### Notes:

- (1) The Municipal Surtax Capital Projects Priorities (Fiscal Year 2020) was developed by the Broward MPO Surtax Services in partnership with the municipalities in Broward County. All project information was provided by the municipalities.
- (2) All projects were provided by Broward County and were contained in the Surtax Plan approved by the voters in November 2018.
- (3) The Municipal Surtax Capital Projects Priorities (Fiscal Year 2020), consistent with the Surtax Ordinance, the Tri-Party Interlocal Agreement, and Bi-Party Interlocal Agreement, is the output of the data-driven ranking tool utilizing the evaluation criteria, point distribution, and program readiness approach established in coordination with the municipalities.
- (4) Projects with numbers that include ".x" reflect multi-part projects.
- (5) As directed by Broward County, the following percentages are used to calculate the recommended phase funding since the projects in the Surtax Plan are assumed to be the total cost of the required phase(s) to complete the project:
- Planning: 3% of the total cost of the project in the Surtax Plan.
- Design: 12% of the total cost of the project in the Surtax Plan.
- Construction (includes CEI): 85% of the total cost of the project in the Surtax Plan.
- Right-of-way phase costs are project specific.
- (6) The Broward MPO Surtax Services selected the Cycle 1 (Fiscal Year 2020) funding goal of \$70 \$80 million of the total \$120 million available (30-Year Surtax Financial Plan) since the County did not provide specific guidance. This goal was selected to allow for adequate funds for Community Shuttle Bus and Rehabilitation and Maintenance projects to be funded by the County.

February 28, 2020



Municipality	Pembroke Park
Project ID	PPRK-002
Project Name	S.W. 25th St. Stormwater Impr. (Ph II)
From Location	
To Location	
Work Mix	Resiliency Improvements
Phase	Construction
Fiscal Year 2020 Recommendation	YEAR 1 - Construction
Recommended Phase Funding	\$1,075,115
<u> </u>	¥1,070,110
City Submitted Information	Ctorm water improvements include drainage structures, sterm water nining, an
Project Description	Storm water improvements include drainage structures, storm water piping, an exfiltration water quality system, and a connection to Park Road's storm water system. These improvements are a rehabilitation and upsizing of an existing drainage system.
Project Scope	This is primarily a roadway drainage project adding drainage on Southwest 25th Street from 31st Place to Patrick Behan Park and into a new outfall into the lake. It also intercepts and picks up drainage on Park Road at 25th Street to reduce flooding. Secondarily it will include roadway restoration of damages from continual flooding. The drainage includes a pump station, gravity drainage and force main.
Project Objective	The town has had a problem with drainage since the DOT built I-95 and raised Hallandale Beach Blvd. and Pembroke Rd. blocking all natural outfalls for drainage from the Town. These improvements will enable the water to be transferred to Lake Trinity which has a pumped outfall. It would be cost prohibitive to raise all the roadways, businesses, and residents to allow natural flow to resume.
Estimated Project Cost	\$1,075,000
Project Type	Stormwater/Resiliency
Primary Work Mix	C.O. T. T. C.
Secondary Work Mix	
Has design been completed?	Yes
If Design completed, what percent?	30
ls right-of-way required?	No
Has right-of-way/utility relocation coordination occurred?	
Point of Contact - First Name	Todd
Point of Contact - Last Name	Larson
Point of Contact - Phone	954-966-4600
Point of Contact - Email	tlarson@townofpembrokepark.com
Construction Readiness Review	
Detailed budget provided?	Yes
Project timeline provided?	Yes
Is the project ready to submit for permits?	Yes
Readiness Review Comments:	City provided plans and a detailed cost estimate for the proposed improvements and have communicated that they are in the process of permitting the improvements. Project entails installation of drainage improvements within public ROW to address drainage deficiencies occurring in the project area. The City provided detailed plans and a cost estimate for the improvements. The cost estimate is in line with current industry pricing.

The Municipal Surtax Capital Project Overview was prepared by the Broward MPO in partnership with the municipalities in Broward County. All project information was provided by the municipalities. Projects were provided by Broward County and were contained in the Surtax Plan approved by the voters in November 2018. Project review comments were based on the information provided by the municipalities.





PPRK-002

Municipality

Unincorporated

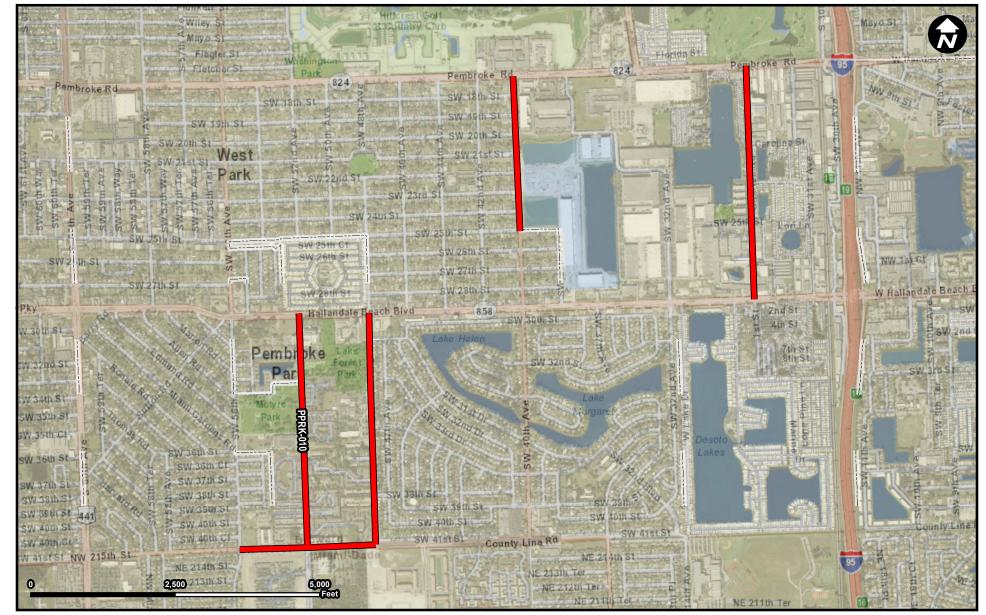
Municipality: Pembroke Park

FROM: TO:





Municipality	Pembroke Park
Project ID	PPRK-010
Project Name	Bike Lane and Sidewalk Improvements
From Location	
To Location	
Work Mix	Bicycle Pedestrian Infrastructure
Phase	Design
Fiscal Year 2020 Recommendation	YEAR 1 - Design
Recommended Phase Funding	\$30,000
City Submitted Information	
Project Description	Complete the missing sections of sidewalk and bike paths along S.W. 52nd Avenue, S.W. 48th Avenue, S.W. 40th Avenue, Park Road and County Line Road.
Project Scope	This contract the form thill within the contract of the contra
Project Objective	This project provides for mobility within the community. Currently there are many sections of bike path and sidewalks missing. This would help complete the routes.
Estimated Project Cost	\$250,000
Project Type	Connectivity
Primary Work Mix	Bike Lane Sidewalk
Secondary Work Mix	Signing/Pavement
Has design been completed?	No
If Design completed, what percent?	
Is right-of-way required?	No
Has right-of-way/utility relocation coordination occurred?	
Point of Contact - First Name	Todd
Point of Contact - Last Name	Larson
Point of Contact - Phone	954-966-4600
Point of Contact - Email	tlarson@townofpembrokepark.com



Legend Municipality: Pembroke Park

PPRK-010

Municipality

Unincorporated

FROM: TO:





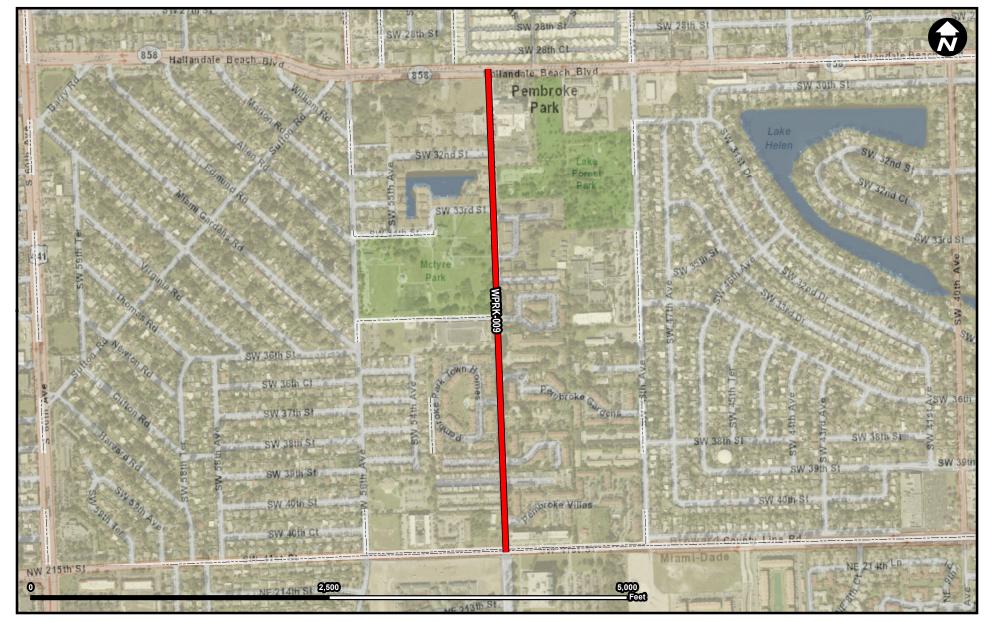
Municipality	Pembroke Park		
Project ID	WPRK-009		
Project Name	52 Ave Complete Streets		
From Location			
To Location			
Work Mix	Bicycle Pedestrian Infrastructure		
Phase	Design		
Fiscal Year 2020 Recommendation	YEAR 1 - Design		
Recommended Phase Funding	\$144,000		
City Submitted Information			
Project Description	Extent? Would include Pemboke Park. 1.5 miles of complete street improvement to include, bike lanes; improved sidewalks with complete connectivity; adjustment to drainage system; roadway resurfacing, streetlights, pavement marking and landscaping		

### **Project Scope**

## **Project Objective**

\$1,200,000
Complete Streets, Safety
No
Carol
Aubrun
954-989-2688
caubrun@cityofwestpark.org

The Municipal Surtax Capital Project Overview was prepared by the Broward MPO in partnership with the municipalities in Broward County. All project information was provided by the municipalities. Projects were provided by Broward County and were contained in the Surtax Plan approved by the voters in November 2018. Project review comments were based on the information provided by the municipalities.



Legend Municipality: Pembroke Park

WPRK-009

Municipality

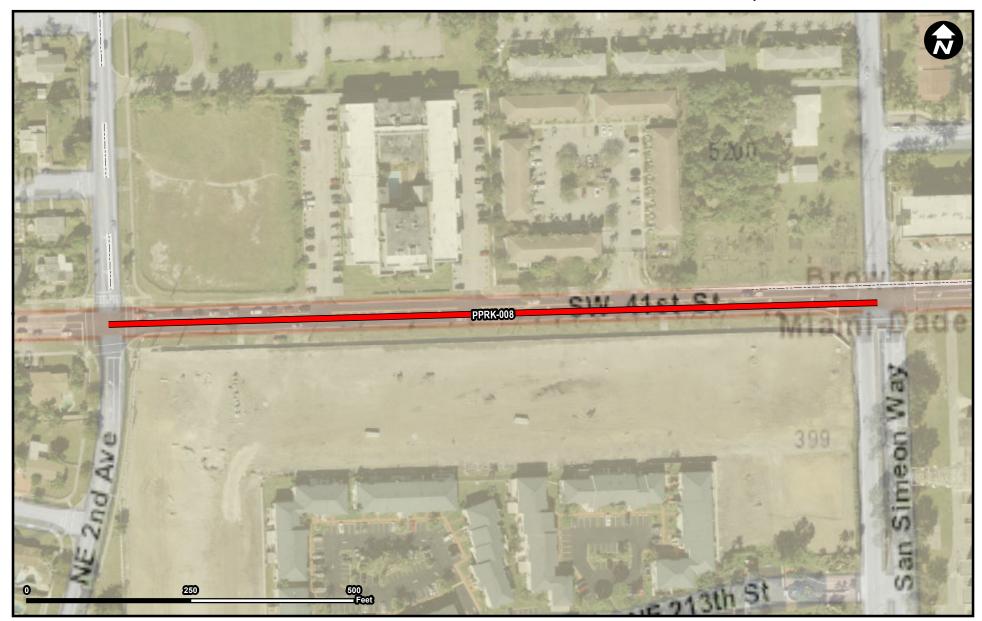
Unincorporated

FROM: TO:





Municipality	Pembroke Park
Project ID	PPRK-008
Project Name	County Line Road Storm Water Connection
From Location	Intersection of SW52nd Avenue on County Line Rd
To Location	Intersection of SW 56th Avenue on County Line Rd
Work Mix	Resiliency Improvements
Phase	Design
Fiscal Year 2020 Recommendation	YEAR 1 - Design
Recommended Phase Funding	\$90,000
City Submitted Information	
Project Description	Storm water improvements includes the construction of storm water piping between S.W. 52nd Avenue and S.W. 56th Avenue, which will convey storm water west to discharge into the Broward County storm water system.
Project Scope	Install Drainage line from existing storm water system at 52nd Avenue along County Line Road to an existing outfall at 56th Avenue. Tie in any drainage along the North side of County Line Road.
Project Objective	This problem addressed roadway and neighborhood flooding issues for the west side of town by tying the existing exfiltration system to an outfall that eventually flows to the C-9 canal.
Estimated Project Cost	\$750,000
Project Type	Stormwater/Resiliency
Primary Work Mix	
Secondary Work Mix	Sidewalk
Has design been completed?	No
If Design completed, what percent?	
Is right-of-way required?	No
Has right-of-way/utility relocation coordination occurred?	
Point of Contact - First Name	Todd
Point of Contact - Last Name	Larson
Point of Contact - Last Name Point of Contact - Phone	Larson 954-966-4600
Secondary Work Mix Has design been completed? If Design completed, what percent? Is right-of-way required? Has right-of-way/utility relocation coordination occurred?	No No



# Legend

PPRK-008

Municipality

Unincorporated

**Municipality:** Pembroke Park

**FROM:** Intersection of SW 52nd Avenue on County Line Rd **TO:** Intersection of SW 56th Avenue on County Line Rd